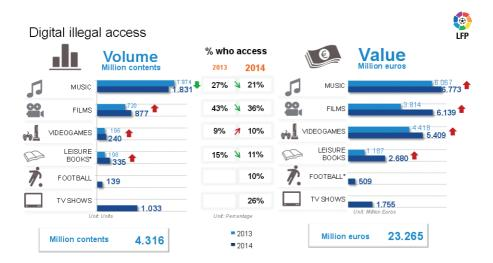
# MAIN RESULTS OF PIRACY OBSERVATORY AND DIGITAL CONTENTS CONSUMPTION 2014

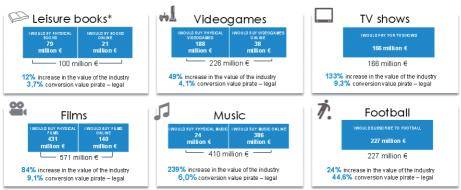
#### 1. DIGITAL ILLEGAL ACCESS AND LOSS OF POTENTIAL EARNINGS.



## 60 % of all access to contents was illegal

### LOSS OF POTENTIAL EARNINGS 1.700 MILLION EUROS

### Loss of potential earnings




<sup>\*</sup>Teaching and professional books are not being valued

### 2. LOSS OF POTENTIAL EARNINGS (ONLINE&OFFLINE) + INDUSTRY VALUE





.....



- value.

  This would mean multiplying the industry value by
- Online illicit access: 877 million
   Total loss of potential earnings: 571 million euros (140)
- The loss of potential earnings. Sr i minion ecros (140 online y 431 physical).
  The loss of potential earnings is 9,1% of the total piracy value.
  This would mean an increase of 84% in the industry value.
- · 240 million online illicit access and 2 million physicals
- access
   Loss of potential earnings 226 million euros (38 online)
- y 188 physical).

   The loss of potential earnings is 4,1% of the total piracy
- This would mean an increase of 49% in the industry value



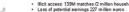
- Loss of potential earnings 100 million euros (21 online y 79 physical).
   The loss of potential earnings is 3.7% of the total
- piracy value.

  This would mean an increase of 12% in the industry value





- Ilicit access: 1.033 million
   Loss of potential earnings 166 million euros
   The loss of potential earnings is 9,3% of the total
- piracy value. This would mean an increase of 133% in the industry value



- Ilicit access: 139M matches /2 million households
   Loss of potential earnings 227 million euros
   The loss of potential earnings is 44,5% of the total piracy value.
   This would mean an increase of 24% in the industry value.



IN A SCENARIO WITHOUT PIRACY: 29.360 DIRECT JOBS

PUBLIC FUND CEASE TO RECEIVE: 628 MILLION EUROS

### 3. REPERCUSION ON PUBLIC FUNDS AND EMPLOYMENT

VAT	PHYSICAL	ONLINE	TOTAL
Music	5,0	81,1	86,1
Films	90,5	29,4	119,9
Videogames	39,5	8,0	47,5
Leisure Books	3,2	4,4	7,6
TV Shows	34,	9	34,9
Football	47,	7	47,7
TOTAL			343,
			million
Init: million euros			
Tie: Clate annied at 2400 account nie	unical banks 40/		

	New jobs	Applied salary	Applied rate	TOTAL
Social Security	29.360	19.199,7	38,9%	219.3
Income Tax	29.360	19.199,7	11,5%	64.8
TOTAL				284,1
Unit: million euros				million €



**EVOLUTION LOSS OF POTENTIAL EARNINGS AND EMPLOYMENT** 





Sectors	Illegal access	Illegal access	Illegal access
	data 2012	data 2013	data 2014
	millions/total value	millions/total value	millions/total value
Music	2.118 / 6.948 M	1.974 / 6.067 M	1.831 / 6.773 M
Films	536 / 3.338 M	720 / 3.814 M	877 / 6.139 M
Leisure books	227 / 585 M	302 / 1.837 M	335 / 2.680 M
Videogames	168 / 4.332 M	196 / 4.418 M	240 / 5.409 M
TV shows	(no data)	(no data)	1.033 / 1.755 M
Football/Soccer	(no data)	(no data)	1,8 (*) / 509 M